

KELLEY

■ HHC HYDRAULIC DOCKLEVELER PIT DETAILS

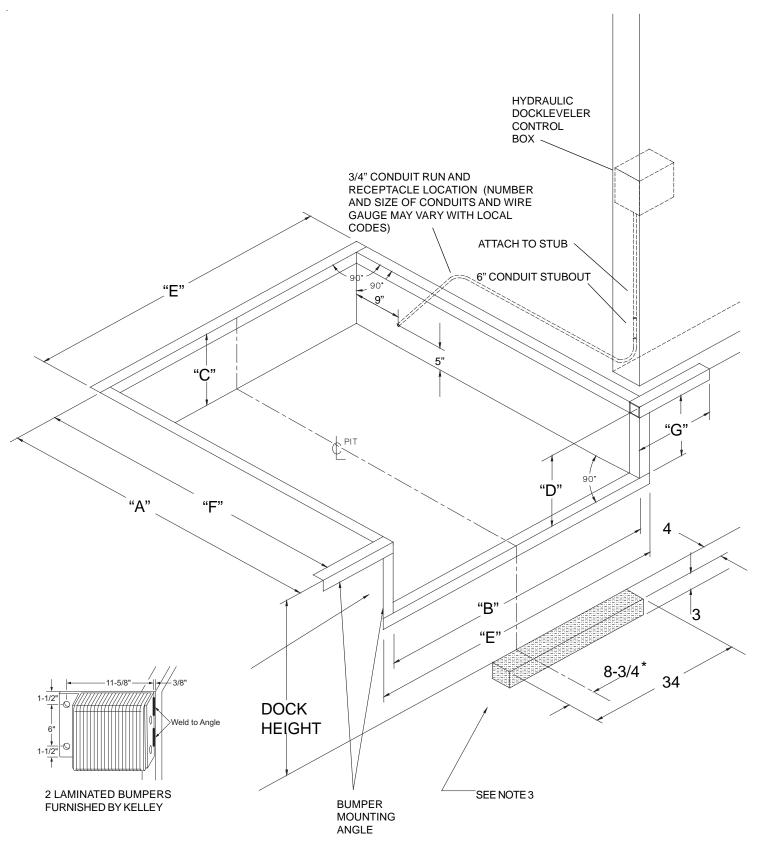
■ STAR® CONDUIT RUN DETAILS (Back Cover)

USTOMER
DDRESS
OB
OCKLEVELER: HYDRAULIC MODEL NUMBERQUANTITY
OCKLEVELER RATING PER ANSI MH14.1-1987:
IP LENGTH:
AYDRAULIC DOCKLEVELER ELECTRICAL REQUIREMENTS: Voltage:
STAR STAR1 STAR1 STAR1 with TRUKALERT STAR4 RESTRAINTS: STAR2
NOTE: All STAR restraints, except STAR 1, require 115V, 1Ø, 60 Hz.
CERTIFIED FOR CONSTRUCTION
BY DATE
COMPANY
DITY & STATE

WARNING

Death or serious injury could result from failure to follow Kelley specifications for pit dimensions and/or configurations, or conduit location; improper installation of dock leveler, anchoring devices or optional/accessory equipment; installation into improperly formulated, prepared or placed concrete or concrete which is otherwise inadequate or unsound.

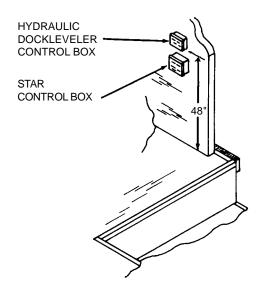
HHC HYDRAULIC DOCKLEVELER PIT DETAILS

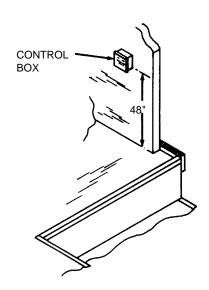


NOTE 3: IF A STAR TRUK STOP IS TO BE INSTALLED AND THE DRIVEWAY IS SUSCEPTIBLE TO FROST, PLACE A STYROFOAM BLOCK IN THE CONCRETE IN THIS AREA. THIS WILL PREVENT DAMAGE TO THE STAR TRUK STOP WHEN DRIVEWAY RISES.

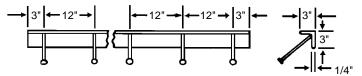
LOCATION FOR HYDRAULIC DOCKLEVELER AND STAR CONTROLS

LOCATION FOR SINGLE CONTROL BOX FOR DOCKLEVELER OR STAR





ANCHOR LAYOUT FOR CURB ANGLE

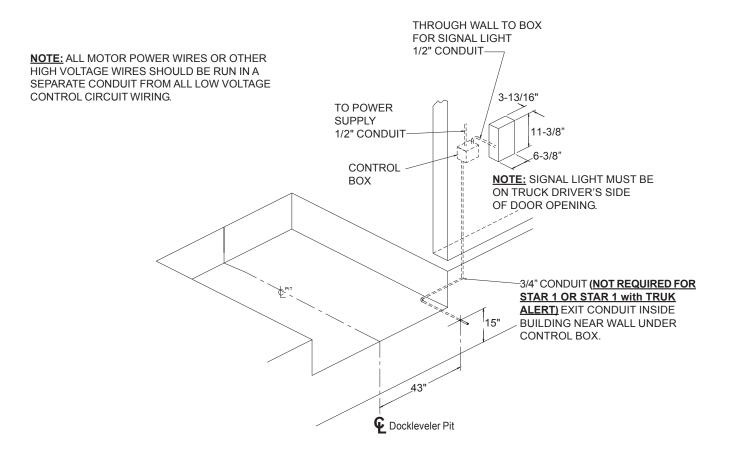


CONCRETE ANCHORS, 1/2" DIA., 6" LONG, LOCATED AS SHOWN

HHC DOCKLEVELER PIT DIMENSIONS

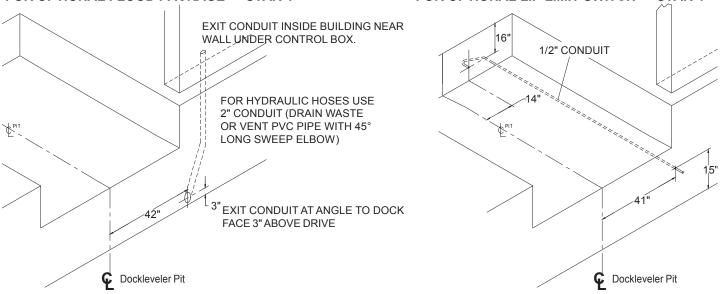
NOM. DOCKLEVELER SIZE		6' x 6'	6' x 8'	6' x 10'	6.5' x 6'	6.5' x 8'	6.5' x 10'	7' x 6'	7' x 8	7' x 10'
PIT LENGTH	DIM. "A"	63"	87"	111"	63"	87"	111"	63"	87"	111"
PIT WIDTH	DIM. "B"	73"	73"	73"	79"	79"	79"	85"	85"	85"
PIT DEPTH Rear	DIM. "C"	23-1/2"	23-1/2"	23-1/2"	23-1/2"	23-1/2"	23-1/2"	23-1/2"	23-1/2"	23-1/2"
PIT DEPTH Front	DIM. "D"	24"	24"	24"	24"	24"	24"	24"	24"	24"
CURB ANGLE Front & Rear	DIM. "E"	79"	79"	79"	85"	85"	85"	91"	91"	91"
CURB ANGLE Side	DIM. "F"	60"	84"	108"	60"	84"	108"	60"	84"	108"
CURB ANGLE Bumper	DIM. "G"	21"	21"	21"	21"	21"	21"	21"	21"	21"

STAR® CONDUIT RUN LOCATION DETAILS



*ADDITIONAL CONDUIT REQUIREMENTS FOR OPTIONAL FLOOD PACKAGE — STAR 4

*ADDITIONAL CONDUIT REQUIREMENTS FOR OPTIONAL LIP LIMIT SWITCH — STAR 4



*Requires both the standard conduit run and the additional conduit for the option.



1612 Hutton Drive, Suite 140 • Carrollton, Texas 75006 Phone: (800) 558-6960 • Fax: (972) 389-4752